# Compact medium speed thick film thermal printhead (8dots / mm)

## KF2002-GK42A

KF2002-GK42A is suitable for devices, such as high-speed POS and label printer applications, that require thermal printheads capable of higher printing rates. Improved power circuit design means that with heavier current it is possible to print at speeds as high as 150 mm/s. The GK Series is the thus ideal for label printers that need high printing rates.

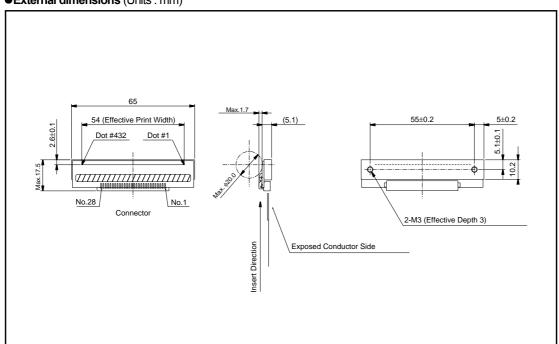
#### Applications

POS terminals, Label printers, CAT terminals, Multi-purpose small-sized printers

#### Features

- 1) Using a special compact partial glaze and new heating element structure, achieves high-speed printing at 150 mm/s.
- 2) The use of the newly developed highly-durable conductive protective film has improved countermeasures against
- 3) The VH and GND sections of the power circuitry have been strengthened so that heavier current can be applied.
- 4) Ultra small connectors, designed to conform with FFCs, and miniature driver chips have been used. Although the resulting printheads are surprisingly compact and lightweight, they can be used with large platens of up to 20 mm in diameter.
- 5) One rank resistance value of  $800\Omega \pm 3\%$  eliminates the inconvenience of rank selection.
- 6) 2-inch, 3-inch and 4-inch series are available.

## ●External dimensions (Units: mm)



## ●Equivalent circuit

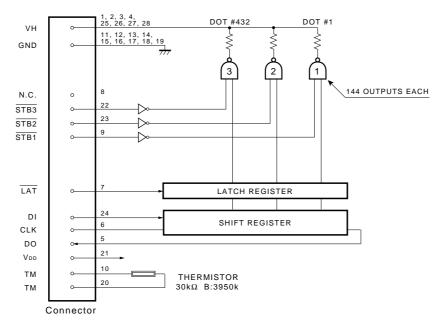


Fig.1

## Pin assignments

No.	Circuit		
1	VH		
2	VH		
3	VH		
4	VH		
5	DO		
6	CLK		
7	LAT		
8	N.C.		
9	STB1		
10	TM		
11	GND		
12	GND		
13	GND		
14	GND		

No.	Circuit			
15	GND			
16	GND			
17	GND			
18	GND			
19	GND			
20	TM			
21	VDD			
22	STB3			
23	STB2			
24	DI			
25	VH			
26	VH			
27	VH			
28	VH			

## Timing chart

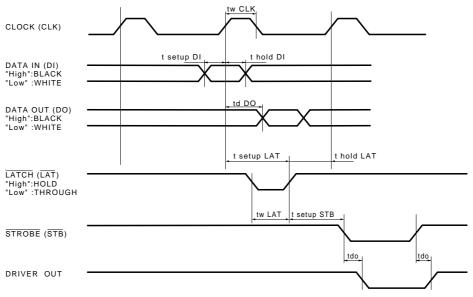
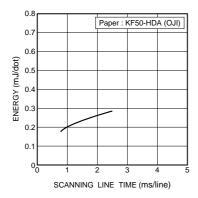


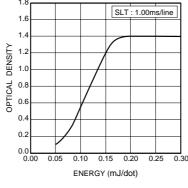
Fig.2

### Characteristics

Parameter		Typical	Unit
Effective printing width	-	54	mm
Dot pitch	_	0.125	mm
Total dot number	_	432	dots
Average resistance value	Rave	800	Ω
Applied voltage	Vн	24.0	V
Applied power	Po	0.59	W/dot
Print cycle	SLT	1.0	ms
Pulse width	Ton	0.43	ms
Maximum number of dots energized simultaneously	_	432	dots
Maximum clock frequency	_	4	MHz
Maximum roller diameter	_	ф20.0	mm
Running life / pulse life	-	50/5×10 <sup>7</sup>	km/pulses
Operating temperature	_	5~45	°C

### • Electrical characteristic curves





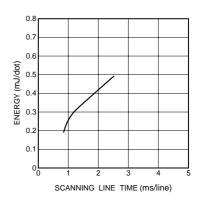


Fig.3 Adaptive speed chart

Fig.4 Representative density curve

Fig.5 Maximum energy curve

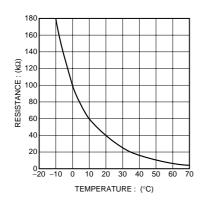


Fig.6 Thermistor curve